
### RIBBON BANNER ~ CHAIR BACK ~ SMALL ~ BLANK

Print on cardstock or matte photo paper, cut, hole punch the top and thread with ribbon to attach to the top of any chair.





### RIBBON BANNER ~ CHAIR BACK ~ SMALL ~ THANKFUL


Print on cardstock or matte photo paper, cut, hole punch the top and thread with ribbon to attach to the top of any chair.






# RIBBON BANNER ~ CHAIR BACK ~ LARGE ~ BLANK ~ PAGE 1 OF 2

Print on cardstock or matte photo paper, cut, tape together from the back, hole punch the top and thread with ribbon to attach to the top of any chair.



#### RIBBON BANNER ~ CHAIR BACK ~ LARGE ~ BLANK ~ PAGE 2 OF 2

Print on cardstock or matte photo paper, cut, tape together from the back, hole punch the top and thread with ribbon to attach to the top of any chair.



# **RIBBON BANNER ~ CHAIR BACK ~ LARGE ~ THANKFUL ~ PAGE 1 OF 2**

Print on cardstock or matte photo paper, cut, tape together from the back, hole punch the top and thread with ribbon to attach to the top of any chair.



### RIBBON BANNER ~ CHAIR BACK ~ LARGE ~ THANKFUL ~ PAGE 2 OF 2

Print on cardstock or matte photo paper, cut, tape together from the back, hole punch the top and thread with ribbon to attach to the top of any chair.

